Integrated Printing Security Technology For ColorWave and PlotWave printers

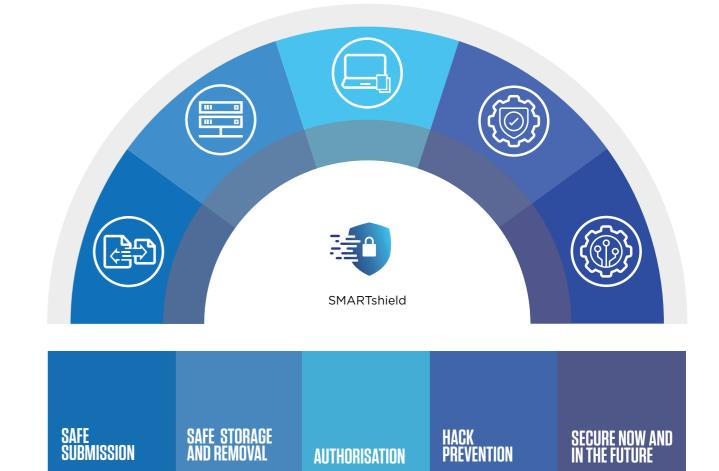


FIRST-CLASS PRINTING SECURITY

Our market-leading Large Format printers address the security concerns of technical document users who handle confidential customer data.

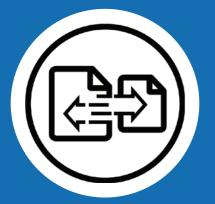
SMARTshield is a suite of security features embedded in the total print workflow of the latest PlotWave and ColorWave systems. Designed to keep your systems safe: today and in the future.

ColorWave 3800



More than ever, businesses and government organisations with Large Format printers need to protect their most important, confidential, and sensitive information within their office and on their networks. This includes information sent from individual workstations and other devices to the printer as well as data stored on the printer. It is also essential that systems are protected against any unauthorised access to print data, printed information and the end-user's own IT infrastructure via printers. For these reasons organisations need a secure Large Format printer that makes life easier for the IT administrator, users and management.

- SMARTshield, is a fully integrated printing security technology that is in all our Large (Wide) Format Printers , and is designed specifically to address such needs.
- SMARTshield features multiple security measures designed to keep data and information safe from unwanted eyes.
- With SMARTshield, all your security risks in every stage of the workflow process are addressed.
- SMARTshield secures you now and in the future.



SAFE **SUBMISSION**

Protect data while sending files to your printer - from any device.

Thanks to ClearConnect workflow applications, users can submit files from their desktop or any mobile device. With this level of flexibility and mobile access, It is essential that valuable data is submitted securely to the printer at all times and from all devices.

 \rightarrow

Internet Protocol Security (IPSec) compatibility



IPv6 and IPv4 compatibility

HTTPS \rightarrow



論

SMARTshield



Protect confidential data stored on the hard drive of the printer.

It is important to protect confidential data stored at the printer from being stolen or accidentally leaked from the company or department. SMARTshield encrypts data and restricts access with user identification, to make sure all your data is kept safe. By erasing data correctly, users can be sure their confidential files are unavailable to unauthorised colleagues.

 \rightarrow Secure File Erase E-Shredding \rightarrow Removable hard disk \rightarrow Secure Boot \rightarrow Data encryption \rightarrow

 (\rightarrow)



SAFE STORAGE AND REMOVAL

HDD destruction at the end of the contract



AUTHORISATION

SMARTshield user authorisation restricts access to confidential files for unauthorised users.

Additionally, by requiring users to authenticate, you can keep tighter control of their activities. It's also possible to limit the features and protocols they can access and monitor the expenses incurred per user.





 \rightarrow

Secure printing via domain credentials (Active directory)

 \rightarrow

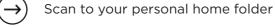
 \rightarrow

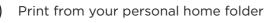
 \rightarrow

 \rightarrow

Secure printing via smartcard (excl. reader)

Print files only available in your Smart inbox





Disable ports and interfaces









One of the greatest security challenges for any business is keeping hackers out. With so much valuable data being printed, it's essential to restrict access to the printer and data stored on the controller (or hard drive).

And you want to be sure that your printer cannot be hijacked and used against your network. SMARTshield addresses the challenge of hack prevention on a number of fronts:

Disabling unused protocols \rightarrow SNMP v3 \rightarrow IEEE 802.1x compatibility \rightarrow McAfee antivirus (optional) \rightarrow \rightarrow



McAfee Whitelisting Application control (optional)



SECURE NOW AND IN THE FUTURE

Security is not a static situation. Hackers are constantly trying to find new ways to access your valuable information. SMARTshield has been designed to keep your information secure: today and in the future.

And of course, our security specialists are constantly monitoring the latest risks to help ensure your data and your printers stay safe. Current features include:



Windows 10 IoT Enterprise LTSC controller software



Support at least up to 2029 or beyond



Remote controller security updates



On Remote service

We understand your security concerns, and have put together a suite of features to address the risks your business faces at every stage of the workflow process. Not just today, but also in the future.

Canon is your partner for a safe printing environment.

SMARTSHIELD COMPATIBLE

SMARTshield is integrated in the following systems:

ColorWave 3600



PlotWave 3000 series

PlotWave 5000 series







ColorWave 3800



PlotWave 7500



SMARTSHIELD **IN DETAIL**

SAFE SUBMISSION

Internet Protocol Security (IPsec) compatibility IPv6 and IPv4 compatibility

such as uniFLOW

HTTPS

network communication between the controller and other devices. Internet Protocol version 4 (IPv4) is one of the core protocols of standards-based

internetworking methods in the Internet and other packet-switched networks. It uses 32 bit addresses. IPv6 is the most recent version and uses 128 bit addresses and can therefore address many more devices.

IPsec is a protocol that provides authentication, data confidentiality and integrity in the

To protect the network traffic for WebTools Express, Publisher Express and Publisher Select using the HTTP protocol from being intercepted or altered, the HTTPS protocol can be used instead of HTTP traffic with the controller. Moreover, trusted certificates from a Certificate Authority can be embedded in the controller to prevent a man-in-the-middle attack, where a malicious party which happens to be on the path to the controller server pretends to be the controller

SAFE STORAGE AND REMOVAL

Secure file erase	Automatically remove print, scan and copy jobs from the smart Inbox after the user defined time. The files erase is secure when enabling E-Shredding.
E-shredding	The e-shredding feature is a security feature which allows the system to overwrite any user print/copy/scan data after it has been deleted from the system. This feature prevents the recovery of any deleted user data including file content and file attributes, for instance if the disk is stolen.
Removable Hard disk	The optional Removable HDD Kit enables administrators to physically remove the device's internal hard disk so it can be locked down in a secure place after working hours. The drive can then easily be reinstalled for use during normal working hours.
Secure boot	Secure Boot is a security standard to make sure that the device boots using only software that is trusted. When the printer starts, the controller software checks the signature of each piece of boot software.
Data encryption	The hard disk encryption-of the POWERsync controller encrypts all files present on the entire drive (including the operating system and all data; used space encryption). The encryption mechanism is based on a Trusted Platform Module (TPM) and Microsoft BitLocker mechanism which is compliant to FIPS 140-2 certification. The AES 256 encryption method is used.
HDD destruction at the end of the contract	At the customer's request, the internal hard disk drive of the POWERsync controller can be removed and physically destroyed, ensuring no customer print data remains on the printer once it has left the customer's premises.
AUTORISATION	
Control panel access lock	When enabling the access management function, the ClearConnect user control panel can only be accessed after unlocking via domain credentials or smartcard.
Secure printing via domain credentials (active directory)	The 'sensitive' print jobs sent by the job owner are not printed until the job owner authenticates on the system user panel with the correct user credentials and releases them for printing.
Secure printing via smartcard (excl. Reader)	The 'sensitive' print jobs sent by the job owner are not printed until the job owner authenticates on the system user panel by swiping and inserting the smart card and releases them for printing.
Print files only available in your Smart inbox	When disabling 'direct print' in WebTools Express, the print file will wait in your Smart Inbox until activated from the ClearConnect user panel or WebTools Express. This function prevents the print being accidently taken by other office workers.
Scan to your personal home folder	The Scan to Home Folder function is available with the user name and password authentication method. After entering authentication on the printer panel, the user can scan a file to his home directory on the network as configured for his own account on MS Windows Active directory.
Print from your personal home folder	The print from Home Folder function is available with the user name and password authentication method. After entering authentication on the printer panel, the user can print from his home directory on the network as configured for his own account on MS Windows Active directory.
Disable ports and interface	To secure the POWERsync controller from unauthorised access all unused ports and network interfaces are disabled.
Third party software	The PlotWave and ColorWave printing systems with a ClearConnect user interface can

be integrated in uniFLOW environments of the customer. This gives users additional

document security and improve employee productivity.

functionalities and help them to control and reduce printing and copying costs, increase

HACK PREVENTION

Disabling unused

protocols

SNMP V3	The secure version of SNMP whi	
	Network Management Station (N	
IEEE 802.1X device authentication	To provide a port-based authent allowing a device to be authentic network with the other devices.	
McAfee antivirus (optional)	Optional possibility to install Mc/ additional measure to protect ag	
McAfee Whitelisting Application control (optional)	Optional security feature, activat detailed list of all the files on the by malware, viruses or unauthori against the list, and will block an	
SECURE NOW AND IN THE FUTURE		
Windows 10 IoT Enterprise LTSC controller software	The POWERsync controller in th	
Enterprise LTSC controller		
Enterprise LTSC controller software Support to 2029 or	The POWERsync controller in the Microsoft guaranties the support	

In Remote Service is a service developed by Canon to ensure the highest uptime for your anon system. As a controller embedded application, Remote Service offers you support at a distance including remote diagnostics, remote meter reading and remote assistance. The result is increased system availability, reduced administration, improved first-time service fixes, quicker response times and above all, peace of mind.



Network administrators are provided with the ability to configure the specific protocols that are accessible. As a result, unwanted device communication and system access via specific transport protocols can be effectively blocked.

> ich provides authentication and integrity between the (NMS) and the managed printers.

tication mechanism (according to IEEE802.1X standard) icated by a central authority in order to communicate on the

cAfee antivirus software on the POWERsync controller as gainst virus infections.

ated via a license. When activated and enabled, it creates a e controller and prevents any unauthorised change, whether rised users. It is constantly checking the integrity of the files ny tampering or unauthorised change

he printer uses Windows 10 IoT Enterprise LTSC.

rt of Windows 10 IoT Enterprise LTSC to 2029 or beyond. II be provided within this time period.

em administrator can remotely upload and install security action and high uptime, as it is not necessary to arrange a ce engineer at the printer.



© 2020 Canon Production Printing Canon is a registered trademark of Canon Inc. Arizona is a trademarks or registered trademark of Canon Production Printing Netherlands B.V. All other trademarks are the property of their respective owners and hereby acknowledged.

No part of this publication may be copied, modified, reproduced or transmitted in any form or by any means, electronic, manual, or otherwise, without the prior written permission of Canon Production Printing. Illustrations and printer output images are simulated and do not necessarily apply to products and services offered in each local market. The content of this publication should neither be construed as any guarantee or warranty with regard to specific properties or specifications nor of technical performance or suitability for particular applications. The content of this publication may be subject to changes from time to time to time.



